

# Gehde



### From the developer

I love to daydream. Drifting off to a fantastical place, where anything is possible. Dreams allow us to explore what we would truly love to do in our life. They act as signposts to guide our lives. No doubt you have big dreams and grand ideas. I encourage you to chase them, as the world needs dreamers.

MontVue is inspired by the dreamers. It is part of my dream to build beautiful homes that people love to live in. Dream factories. A place where you can dream about how to make your life more amazing. Your launching pad for life. Because we need the dreamers. The ones who can change the way we think, act and live. They inspire greatness.

I look forward to welcoming you as a resident in one of these beautiful homes, and providing a space for you to continue dreaming big and maybe changing the world. Dream on!

# Gehde

28 Mountain View Road, KILSYTH









home.

A place where you can walk to a major shopping precinct, yet feel like you are on the edge of the country. Where massive pine trees make you feel like you might be on the edge of a European forest.

Where horses nibble on hay and roam contented in lush paddocks. You are less than 10 minutes to all the local major destinations train stations, shopping centres, major arterials, schools, employment hubs and much more.

Now open your eyes and smile, as all this is possible at Mont Vue in Kilsyth. Presenting a range of extraordinary townhomes for dreamers. The launching pad for your next big chapter.

These superbly located properties in the heart of Kilsyth, strolling distance from Churinga shopping centre, tick all the boxes - location, style and quality.

Brought to you by the same highly skilled team that delivered the successful Paperbark Place townhouse development in Mooroolbark, Mont Vue is also destined to be another landmark in the area.

Come live on the mountain.

Close your eyes and dream of living in a luxury townhouse, with architectural flair that will make you smile every time you arrive

## "The future belongs to those who believe in the beauty of their dreams." Eleanor Roosevelt

## Gehde

28 Mountain View Road, KILSYTH





"The greatest achievement was at first and for a time a dream. The oak sleeps in the acorn, the bird waits in the egg, and in the highest vision of the soul a waking angel stirs. Dreams are the seedlings of realities."


James Allen





28 Mountain View Road, KILSYTH







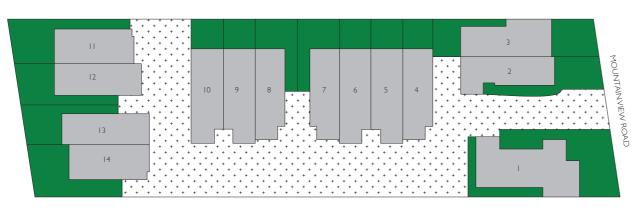
"A dreamer is one who can only find his way by moonlight, and his punishment is that he sees the dawn before the rest of the world."

Oscar Wilde










SITE PLAN







## "Trust in dreams, for in them is hidden the gate to eternity." Khalil Gibran



## MONTVUE STANDARD INCLUSIONS

DOORS Choice from Builder's Standard Range for front Entry Door

GARAGE Single weather proof rear door (if applicable)

Powder coated aluminum awning windows

WINDOWS

Single Glazed Windows

ROOFING Builders Standard Range Concrete roof tiles or Colorbond Roofing Colourbond fascia, gutters and downpipes

EXTERNAL FEATURES Brick Selection from Builders Standard Range Render as per plans Cladding as per plans

INSULATION Ceilings: R4.0 Walls: R2.5 and sisalation paper

HOT WATER SERVICE Instantaneous Hot Water Service

HEATING Electric heating to all living rooms and bedrooms

PLASTERWORK Builders range Feature Cornice to living rooms. 75mm cove comice throughout remainder

ARCHITRAVES & SKIRTING 67mm feature skirting's & Architraves

CUPBOARDS Robes with melamine shelf and hanging rail Flush panel internal doors DOOR FURNITURE Lockwood chrome entrance set to front door Lockwood chrome levers to room doors Lockwood chrome dummy levers to all cupboard doors Weather seals to front door and internal access door to garage

TILES Ceramic floor tiles from Builder's Standard Range to Bathroom, WC, Ensuite and Laundry Ceramic wall tiles from Builder's Standard Range to kitchen, laundry and bathroom vanity splash backs, and shower recesses Tiled skirt to wet areas

FLOOR COVERINGS

main stairway Laminate/Vinyl/Tile flooring to living areas

PAINT Haymes low sheen to exterior timber / 2 coats Low sheen acrylic to interior walls & ceiling / 2 coats Enamel paint to interior woodwork & doors -2 coats

KITCHEN

bench tops Technika multi-function oven, gas cooktop, slide out range hood & dishwasher Builders stainless steel sink with quality chrome mixer



## CONTACT David Stewart 0438 590 157 www.gehde.com.au/montvue

NOTE: The information contained in this brochure is indicative only. All dimensions, finishes and specifications depicted are subject to change without notice. Purchasers should refer to the Contract of Sale for final design concepts, inclusions and dwelling sizes.

# Gehde

Carpet to all bedrooms, upper passage and

Laminate base cabinets with post formed

#### LAUNDRY

Stainless tub and white cabinet Hot and cold washing machine connections Builders quality chrome tapware

#### **BATHROOM & ENSUITE**

Vanities with single basin and mirror above China toilet suites with soft close lids Polymarble shower base with Euro glass pivot door and colour matched frame Builders quality chrome tapware

### ELECTRICAL

×I batten light per room x2 double power points over kitchen bench x2 double power points to master bedroom ×1 double power points to lounge, dining, remaining bedrooms, fridge, garage, bathrooms and laundry Single Power points to dishwasher, range hood, hot water service and garage door Smoke detectors

### LANDSCAPING

As per landscape plan Clothesline

### OTHER INCLUSIONS

Group letterbox Concrete driveway TV antenna point to living room 2 x telephone/data points

\* these inclusions may be substituted with an equivalent product

